Muskego-Norway School District Community Survey Results

Spring 2019

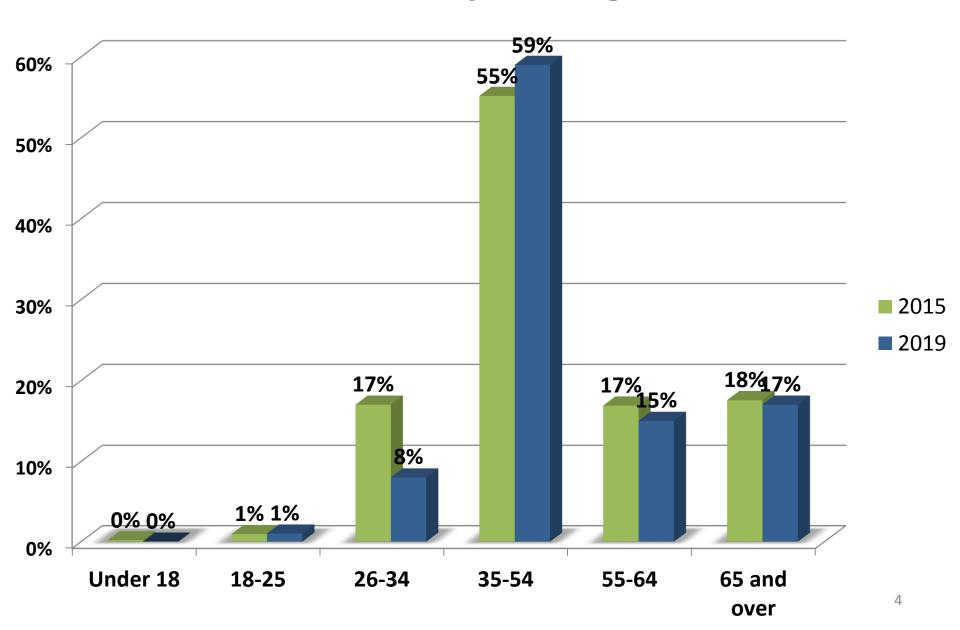


Survey Summary

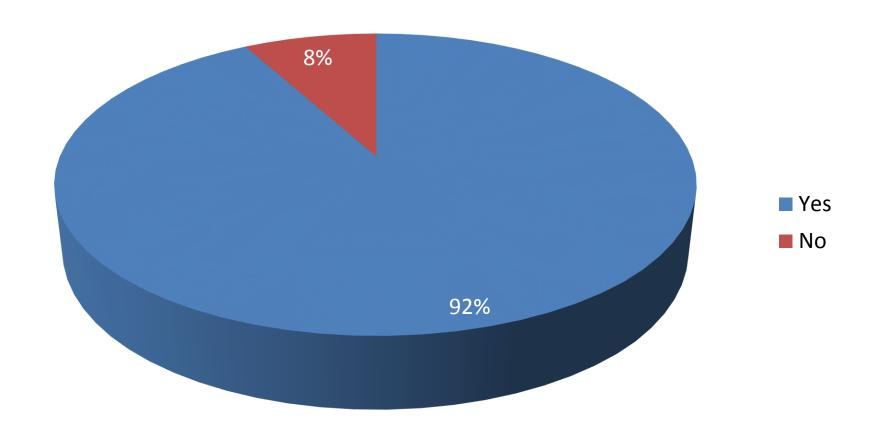
- The survey was conducted in April of 2019.
- Residents within the District were mailed a paper survey. Each survey included a unique survey access code for those who preferred to take the survey online.
- Total responses = 2,269 (734 paper)
- Response rate = 18% (23% in 2015)
- Margin of error = \pm /- 2.1%

Respondent Information

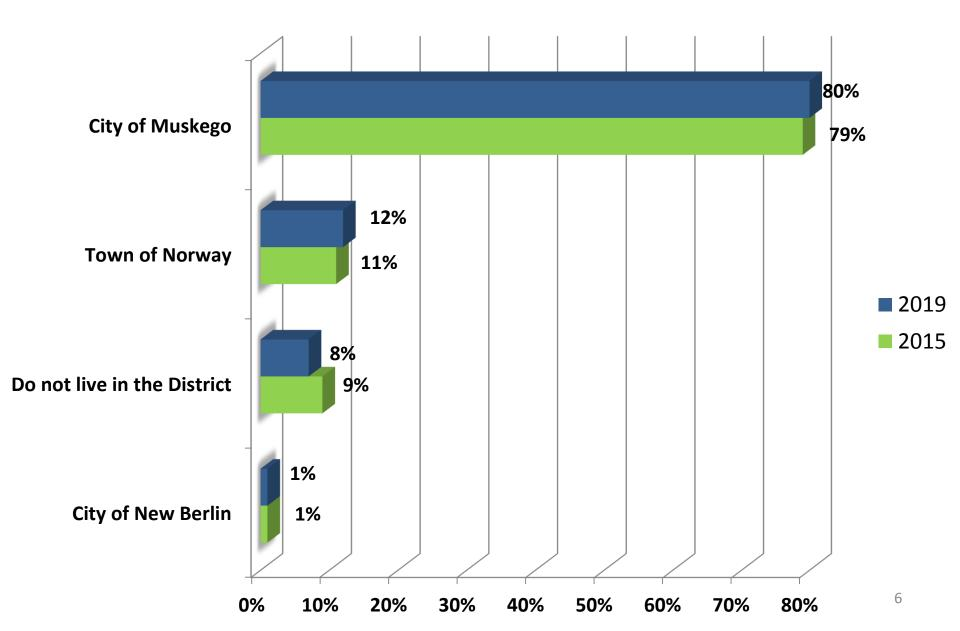
What is your age?



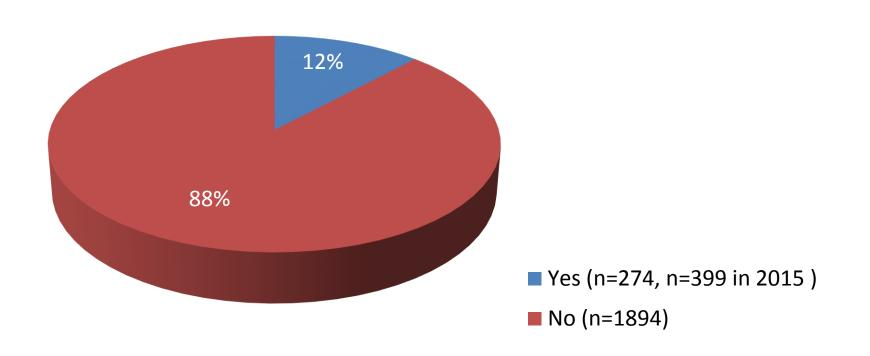
Do you live in the Muskego-Norway School District?



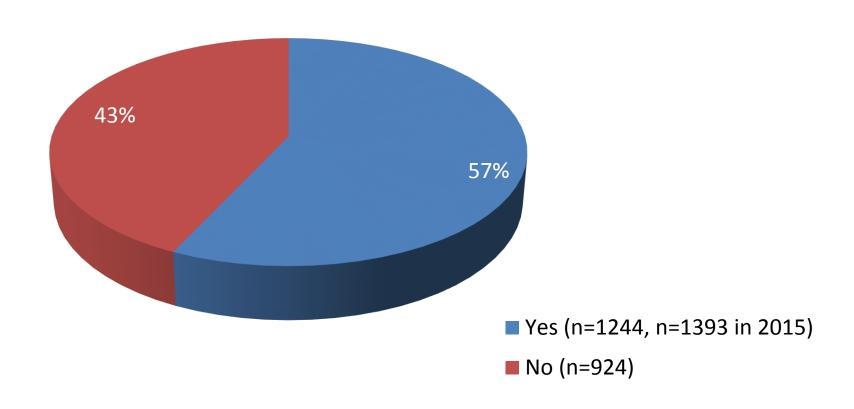
In which city or township do you reside?



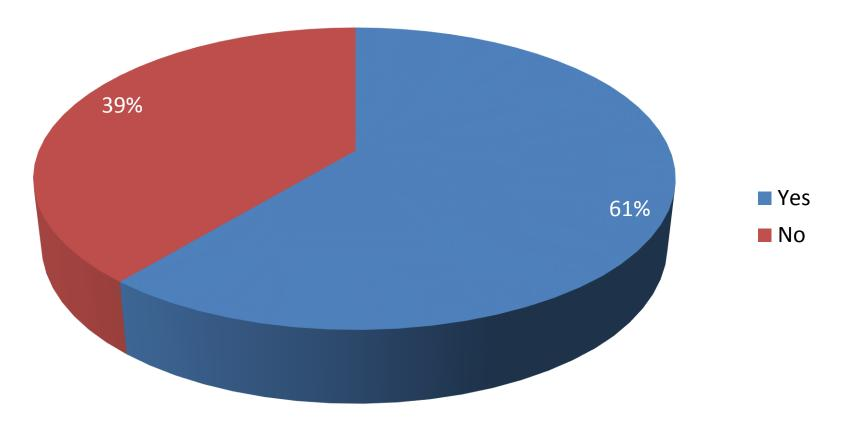
Are you an employee of the Muskego-Norway School District?



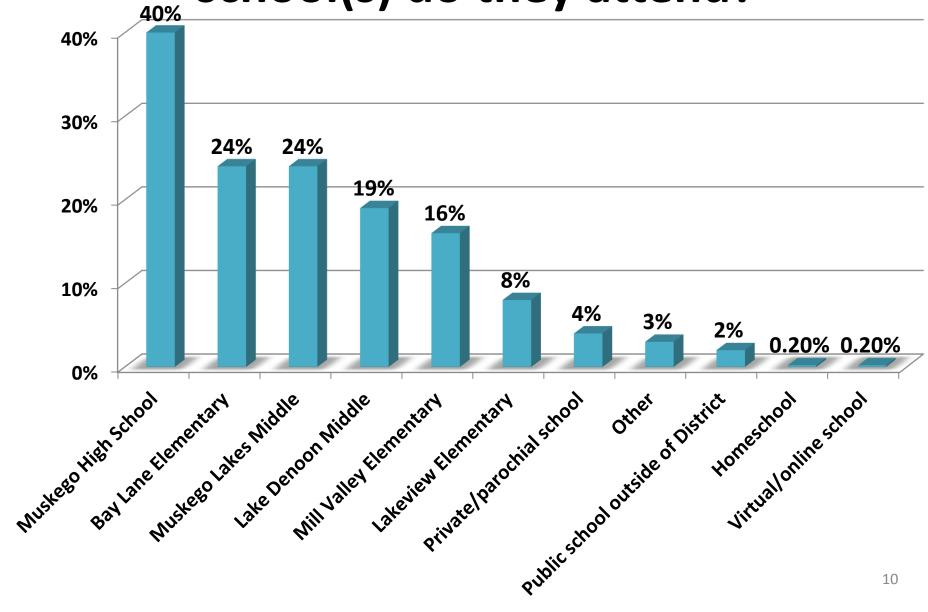
Do you have child(ren) attending school in the District?



If you have school-aged children, do they participate in any school-sponsored sports and/or extracurricular activities?

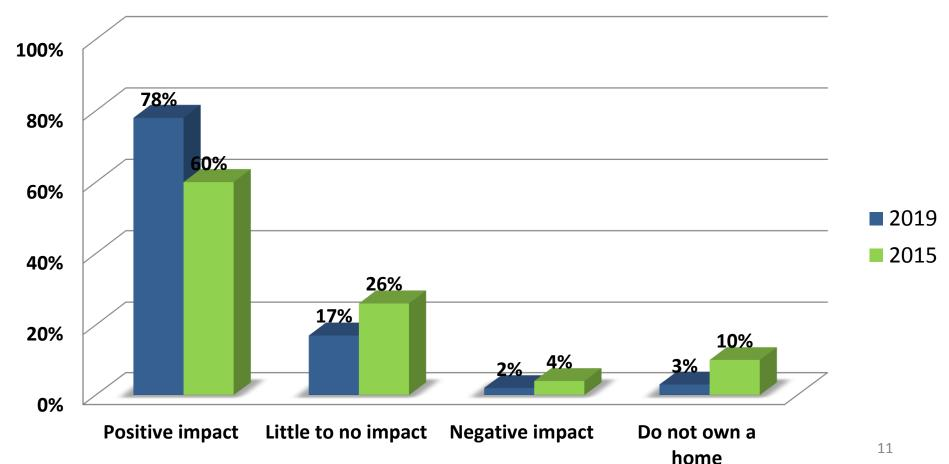


If you have school-aged children, what school(s) do they attend?



What impact do you believe the quality of the Muskego-Norway School District has on your home value?

(All Respondents)



Facility Planning Background

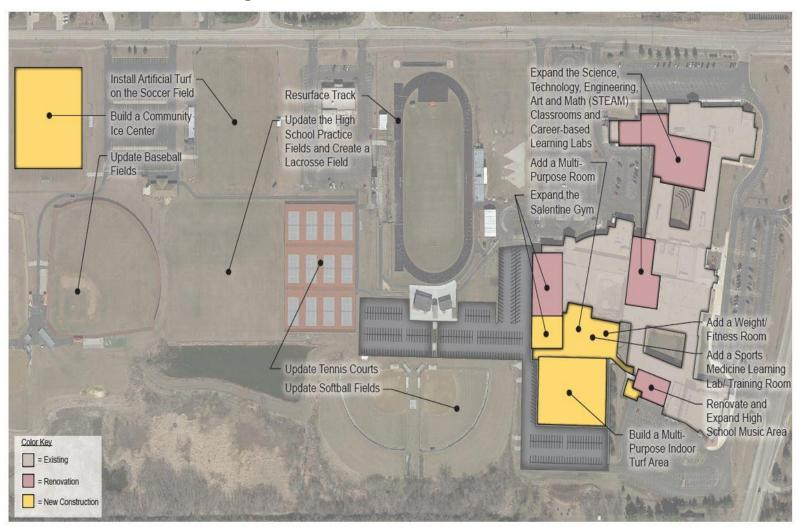
We are very thankful for our community's ongoing support of our schools, including the approval of the 2016 referendum. This funding allowed the District to build a new middle school and update our other schools. We are happy to report that these projects were completed on time and within budget.

Since that time, the District has been able to address a number of additional projects through other funding sources including fundraising, grants, the District's operational budget and sponsorships. Some of these projects include:

- Installing a high-speed fiber optic network
- Installing concessions, restrooms, bleachers, artificial turf and a scoreboard at the football field
- Updating the swimming pool

Facility Master Planning

There are a number of other projects that have been brought forward by staff, parents and community members that could be included in the next phase of the District's Facility Master Plan. Our goal is to determine the community's priorities for each of the potential projects identified in the image below.

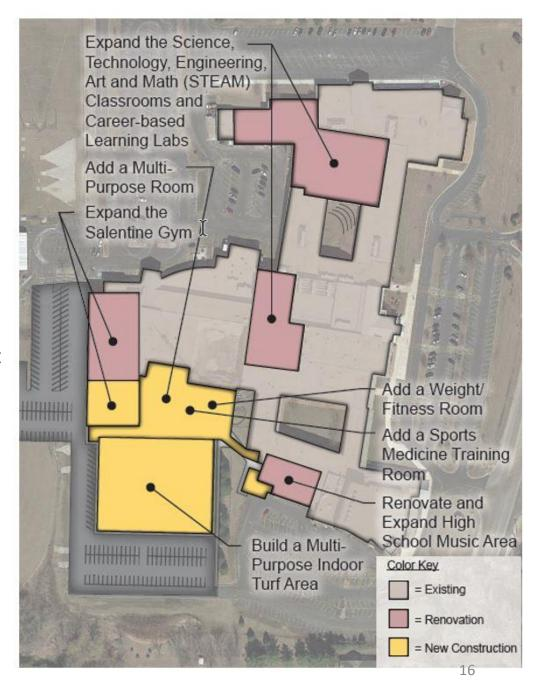


High School: STEAM Classrooms and Career-based Learning Labs

There is a growing demand for skilled professionals in the fields of Science, Technology, Engineering, Art and Math (STEAM). In response, the District would like to expand course offerings in engineering, manufacturing, business, marketing, design, health sciences, building trades, auto repair and computer science.

The current classrooms and labs for these offerings are too small and lack the flexibility needed to incorporate the latest technology and equipment.

In order to expand the STEAM and Tech. Ed courses, additional space will be needed. The North Gym, weight room and adjacent areas used for wrestling, dance and yoga are the most logical areas to repurpose. If these changes are made, the Salentine Gym as well as adjacent spaces will need to be expanded to replace the remodeled space.



What priority would you place on the following?

High (3), Medium (2), Low (1)						
Item	All Residents	Staff Residents	Parent Residents (Non-Staff)	Non-Parent Residents (Non-Staff)		
Expand the Technology, Engineering, Art and Math (STEAM) Classrooms and Career-based Learning Labs	2.37	2.56	2.45	2.17		

1.63

1.49

1.39

1.93

1.78

1.67

1.71

1.60

1.43

1.42

1.27

1.27

17

Estimated cost: \$16,830,000-\$18,550,000

Estimated cost: \$6,500,000-\$7,200,000

Estimated cost: \$7,900,000-\$8,700,000

Estimated cost: \$5,100,000-\$5,600,000

Expand the Salentine Gym

Add a Weight/Fitness Room

Add a Multi-purpose Room

Additional High School Projects

What priority would you place on the following?

. High (3), Medium (2), Low (1)

High (3), Medium (2), Low (1)					
Item	All Residents	Staff Residents	Parent Residents (Non-Staff)	Non-Paren Residents (Non-Staff	
Renovate and Expand High School Music Area Estimated cost: \$8,400,000-\$9,300,000	1.75	1.96	1.82	1.59	
Add a Sports Medicine Learning Lab/Training Room Estimated cost: \$2,400,000-\$2,700,000	1.66	1.95	1.73	1.47	

1.60

1.58

1.49

1.62

1.46

1.40

1.36

1.85

1.72

1.65

1.94

1.62

1.59

1.44

1.66

1.68

1.55

1.75

1.57

1.47

1.44

1.46

1.39

1.37

1.34

1.27

1.24

1,22

Resurface Track

Field

Update Tennis Courts

Estimated cost: \$1,000,000-\$1,100,000

Update the Softball and Baseball Fields

Estimated cost: \$1,660,000-\$1,830,000

Build a Multi-Purpose Indoor Turf Area

Estimated cost: \$7,800,000-\$8,600,000

Estimated cost: \$8,800,000-\$10,800,000

Estimated cost: \$1,100,000-\$1,300,000

Estimated cost: \$1,900,000-\$2,100,000

Install Artificial Turf on the Varsity Soccer Field

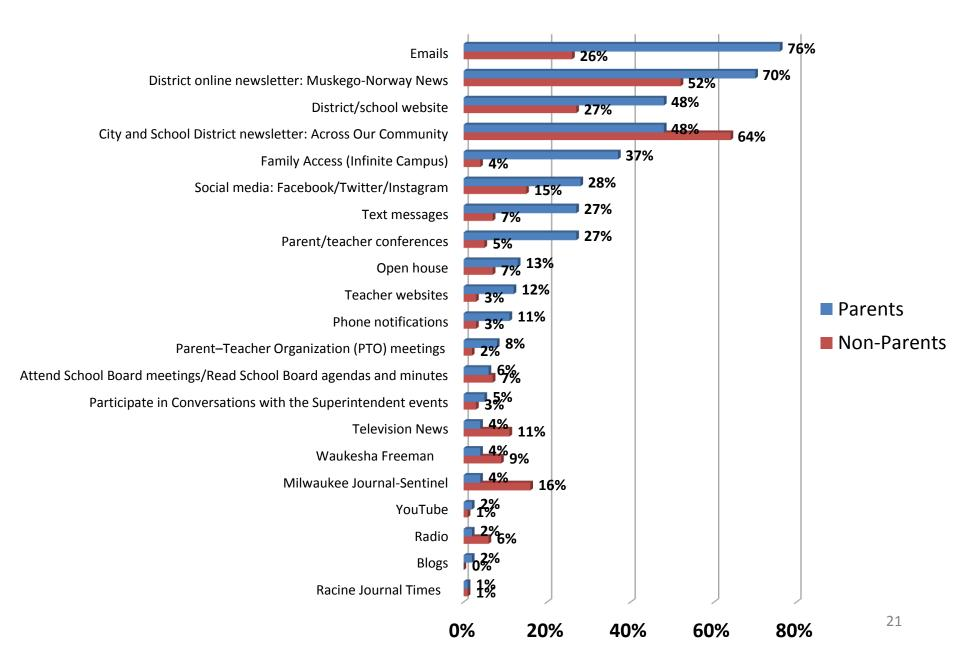
Update the High School Practice Fields and Create a Lacrosse

Estimated cost: \$300,000-\$330,000

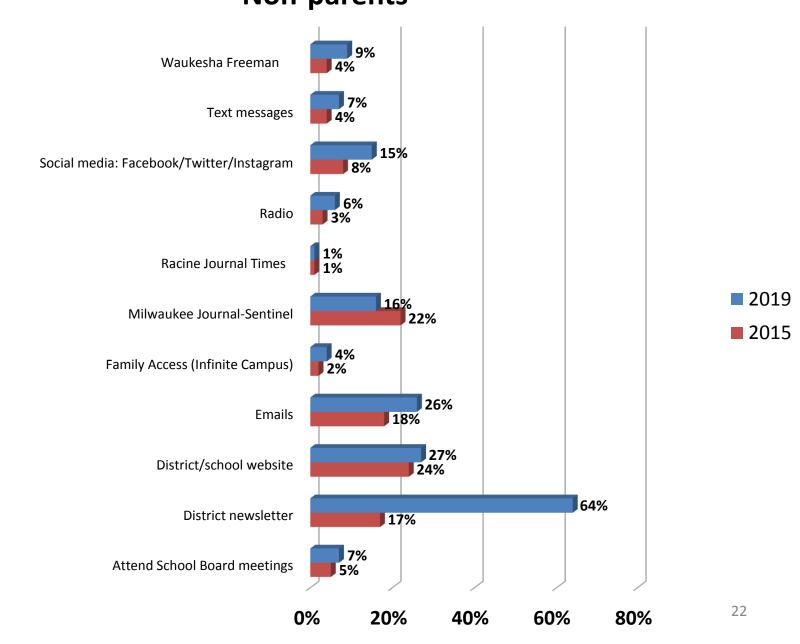
Build a Community Ice Center

District Communications

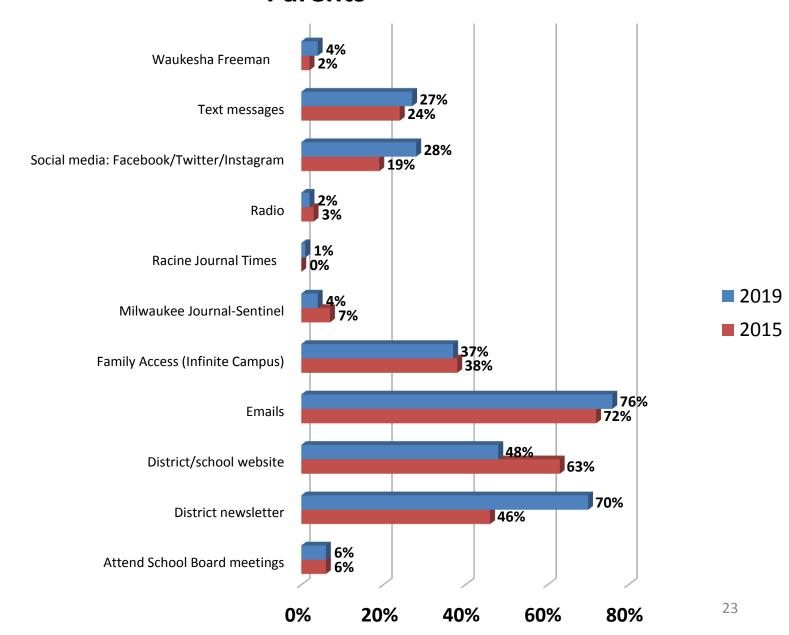
How would you like to receive school information?



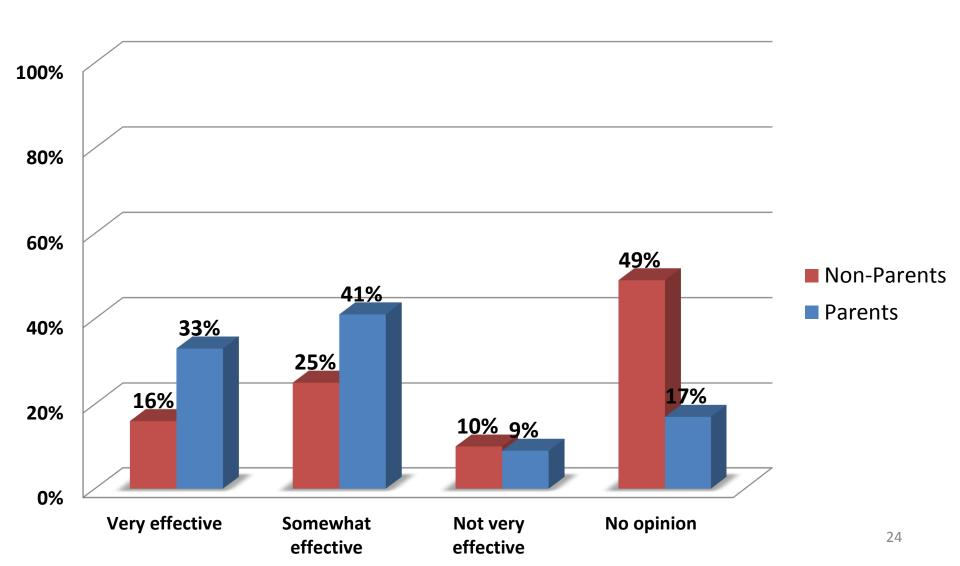
How <u>would you like to</u> receive school information? Non-parents



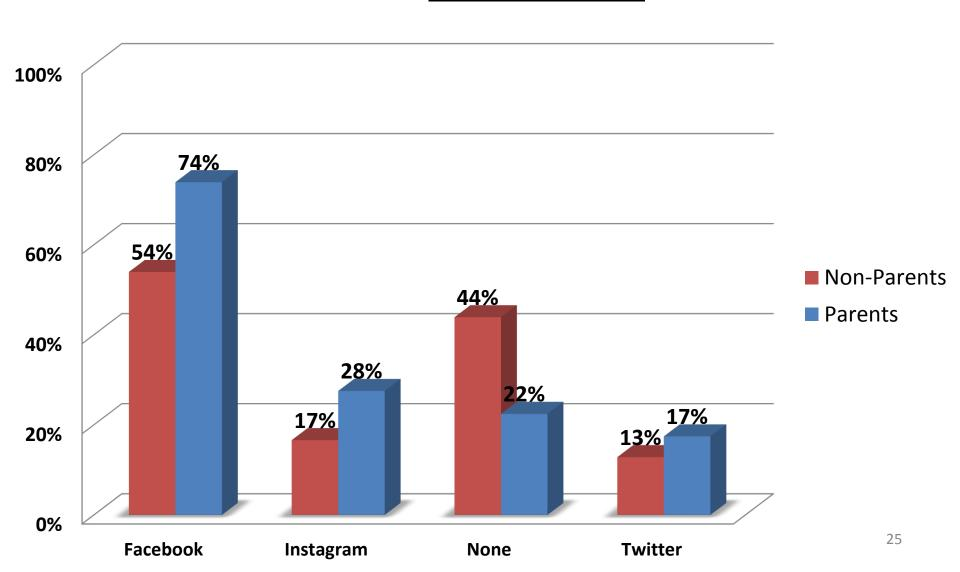
How would you like to receive school information? Parents



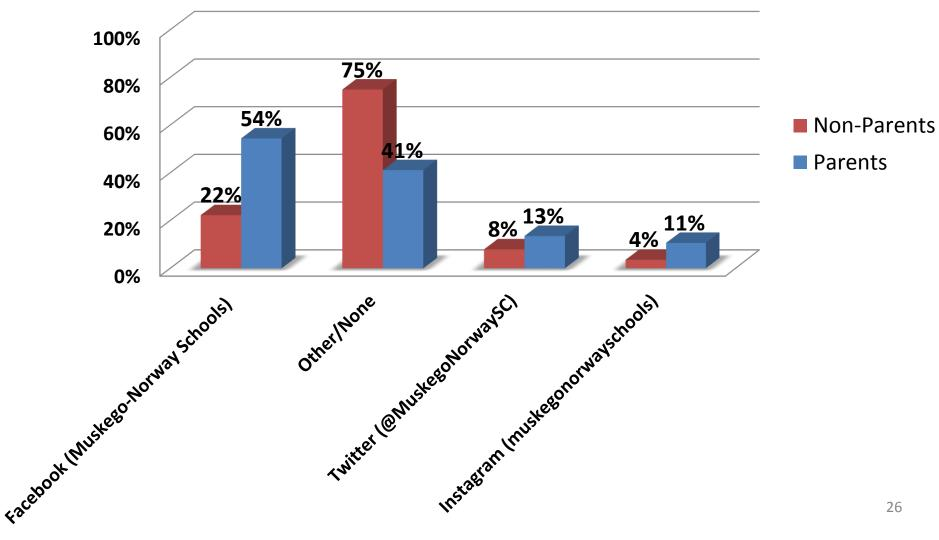
How effective is the District's website in providing timely and meaningful information?



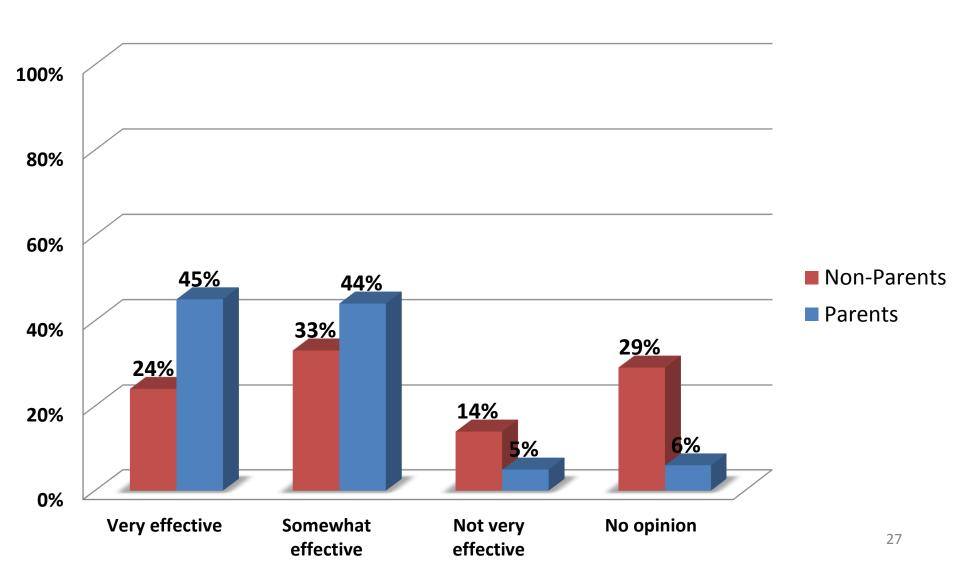
Which, if any, of the following forms of social media do you use?



Do you follow the District on any of the following forms of social media?



Over the past year, how would you rate the District's communication?



District Feedback

Please tell us how well you helieve we are doing in

Please tell us flow well you be	ileve w	e ale ut	Jilig III		
each of the following areas:					
Great (4), Good (3), Fair (2), Poor (1)					

each of the following areas: Great (4), Good (3), Fair (2), Poor (1)				
Item	2019	2019 Non-Parents	2019 Parents	

Delivering a high-quality educational experience

Building pride in our community

Maintaining school facilities

Keeping the public informed

Preparing students for life after high school

Staff

3.63

3.62

3.58

3.48

3.32

(Non-Staff)

3.24

3.10

3.04

2.62

2.90

(Non-Staff)

3.42

3.42

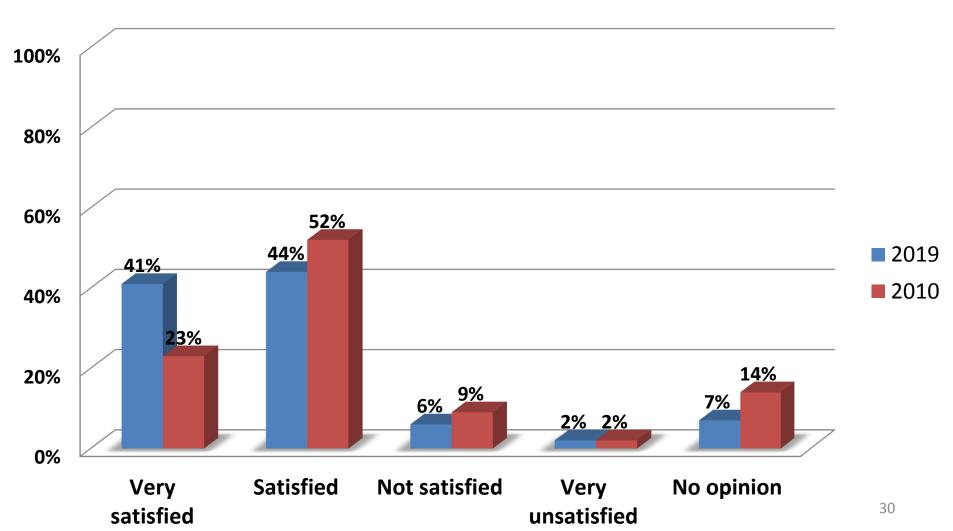
3.36

3.15

3.10

Overall, how satisfied are you with the Muskego-Norway School District?

(All Respondents)



Thank you!

